EGYPT





STATISTICAL PROFILE ON FEMALE GENITAL MUTILATION/CUTTING

Female genital mutilation/cutting (FGM/C) refers to "all procedures involving partial or total removal of the female external genitalia or other injury to the female genital organs for non-medical reasons."1 FGM/C is a violation of girls' and women's human rights and is condemned by many international treaties and conventions, as well as by national legislation in many countries. Yet, where it is practised FGM/C is performed in line with tradition and social norms to ensure that girls are socially accepted and marriageable, and to uphold their status and honour and that of the entire family. UNICEF works with government and civil society partners towards the elimination of FGM/C in countries where it is still practised.

1 World Health Organization, Eliminating Female Genital Mutilation: An interagency statement, WHO, UNFPA, UNICEF, UNIFEM, OHCHR, UNHCR, UNECA, UNESCO, UNDP, UNAIDS, WHO, Geneva, 2008, p. 4

2008

National legislation criminalizing FGM/C passed

SELECTED STATISTICS ON WOMEN'S STATUS

of women 20-24 years were married or in union before age 15

of women 20-24 years were married or in union before age 18

7% of women 20-24 years have given birth by age 18

of ever-married women 15-49 years think that a husband/partner is justified in hitting or beating his wife/partner under certain circumstances

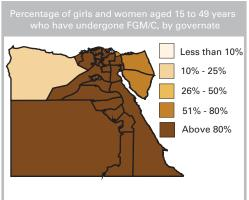
of ever-married women 15-49 years make use of at least one type of information media at least once a week (newspaper, magazine, television, or radio)

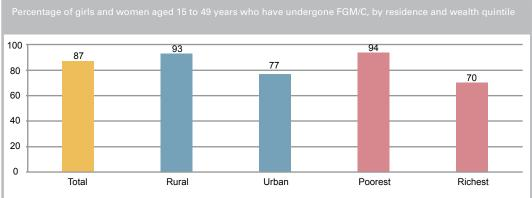
Source: Health Issues Survey 2015 and DHS 2014

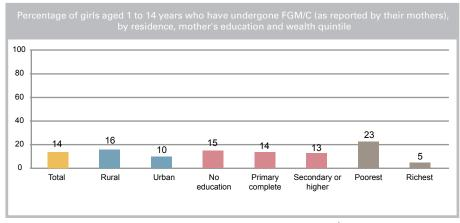


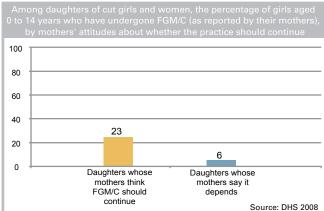
HOW WIDESPREAD IS THE PRACTICE?

FGM/C is nearly universal among girls and women of reproductive age in Egypt.



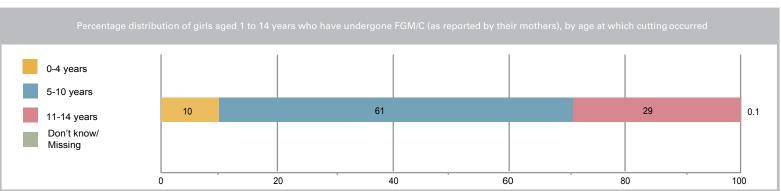


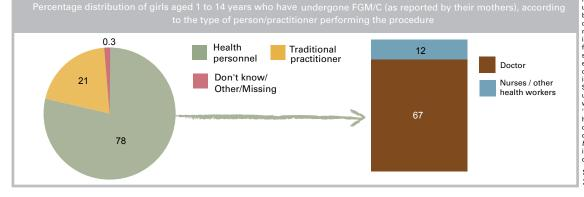




WHEN AND HOW IS FGM/C PERFORMED?

More than half of girls were cut between the ages of five and ten, and three out of four were cut by a health professional



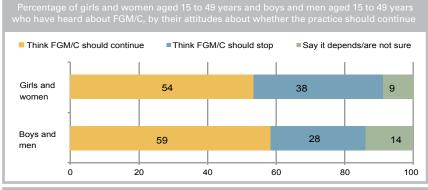


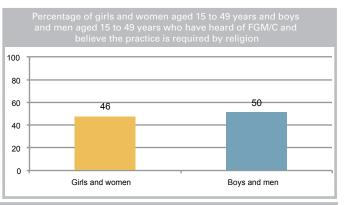
Notes: The boundaries and the names shown and the designations used on the map do not imply official endorsement or acceptance by the United Nations. Only categories with 25 or more unweighted cases are presented. Due to rounding, some of the data presented may not add up to 100 per cent. Data on the prevalence of FGM/C in Matrouh are based on 25-49 unweighted cases. Prevalence data for girls aged 1 to 14 reflect their current, but not final, FGM/C status since some girls who have not been cut may still be at risk of experiencing the practice once they reach the customary age for cutting. Therefore, the data on prevalence for girls under age 15 is actually an underestimation of the true extent of the practice. Since age at cutting varies among settings, the amount of underestimation also varies and this should be kept in mind when interpreting all FGM/C prevalence data for this age group. Health personnel' includes doctors, nurses, midwives and other health workers; Traditional practitioners and days, shagarias and barbers. Questions on type of cutting only differentiated infibulation from non-infibulating forms of FGM/C. Information on type of cutting was not asked in more recent surveys in Egypt.

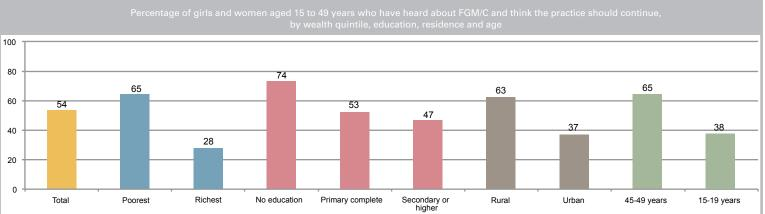
Source for all charts on this page: Health Issues Survey 2015, unless otherwise noted

WHAT ARE THE PREVAILING ATTITUDES TOWARDS FGM/C?

Around half of people in Egypt support the continuation of FGM/C and believe it is a religious requirement



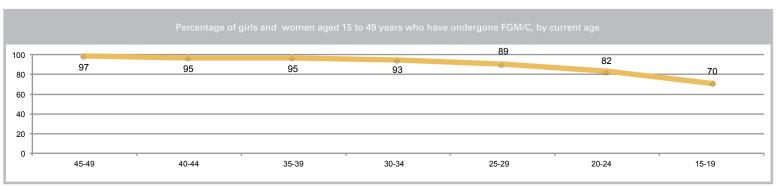




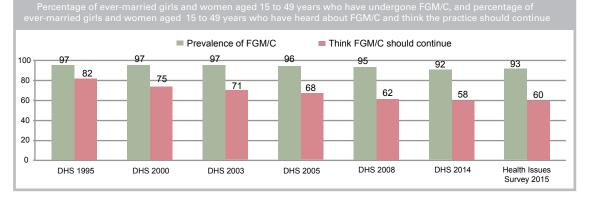
Source for all of the above charts: Health Issues Survey 2015

IS THE PRACTICE OF FGM/C CHANGING?

Fewer adolescent girls have experienced FGM/C compared to older women, and support for FGM/C has declined



Source: Health Issues Survey 2015

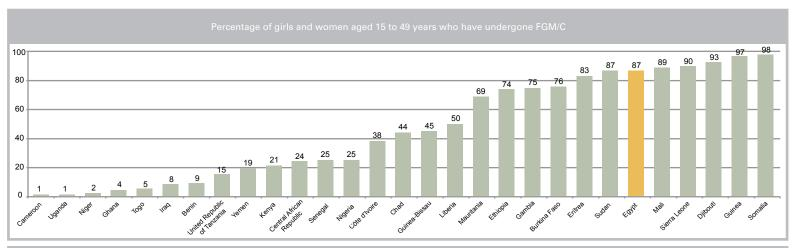


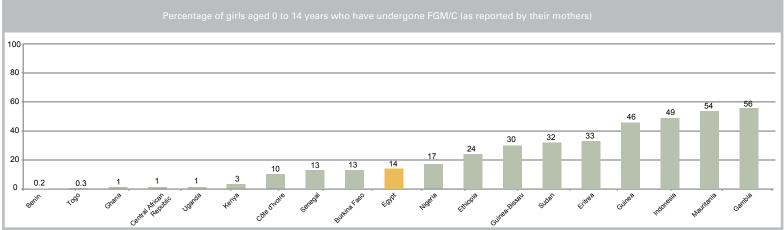
Note: Data from the DHS 2008 and Health Issues Survey 2015 were recalculated for ever-married girls and women to allow comparison with earlier surveys which only collected data on FGM/C from ever-married girls and women.

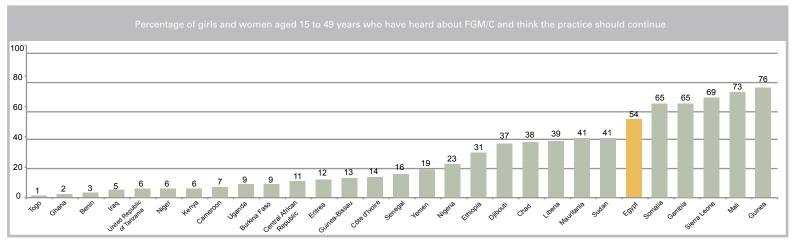
EGYPT



INTER-COUNTRY STATISTICAL OVERVIEW







Notes: Egypt data refer to girls aged 1-14 years and Indonesia data refer to girls aged 0-11 years. An older source is used to report on the prevalence of FGM/C among girls aged 0-14 years for Gambia (MICS 2010) since the latest source did not collect these data. MICS data for Ghana (2011) could not be used to report on attitudes towards FGM/C due to the fact that information is missing for girls and women with no living daughters; data from MICS 2006 are used instead. In Liberia, only cut girls and women were asked about their attitudes towards FGM/C; since girls and women from practising communities are more likely to support the practice, the level of support in this country as captured by the 2013 DHS is higher than would be expected had all girls and women been asked their opinion. Prevalence data on FGM/C for girls and women aged 15-49 years and data on attitudes towards FGM/C are not available for Indonesia.

Sources: DHS, MICS, Population and Health Survey, RISKESDAS and Welfare Monitoring Survey, 2004-2015.

Updated February 2016

FOR MORE INFORMATION